Multi-agent Pathfinding on Large Maps Using Graph Pruning: This Way or That Way?

Jiří Švancara, Philipp Obermeier, Matej Husár, Roman Barták, Torsten Schaub^{2,3}

- ¹ Charles University, Prague, Czech Republic
- ² University of Potsdam, Potsdam, Germany
- ³ Potassco Solutions, Potsdam, Germany

svancara@ktiml.mff.cuni.cz, phil@cs.uni-potsdam.de, husarmatej@gmail.com, bartak@ktiml.mff.cuni.cz, torsten@cs.uni-potsdam.de

Abstract

Multi-agent pathfinding is the task of navigating a set of agents in a shared environment from their start locations to their desired goal locations without collisions. Solving this problem optimally is a hard task and various algorithms have been devised. The algorithms can be in general split into two categories – search-based and reduction-based. It is known that reduction-based algorithms struggle with large instances in terms of the size of the map (shared environment). A recent study tried to mitigate this drawback by pruning some vertices of the map. The pruning is done based on the vicinity to a shortest path of an agent. In this paper, we study the effect of choosing such shortest paths. We provide several approaches to choosing the paths and we perform an experimental study to see the effect on the runtime.

Introduction

In this paper, we study the problem of Multi-agent pathfinding (MAPF). The task is to navigate a set of agents in a shared environment (map) from starting locations to the desired goal locations such that there are no collisions (Silver 2005). This problem has numerous practical applications in robotics, logistics, digital entertainment, automatic warehousing and more, and it has attracted significant research focus from various research communities in recent years (Li et al. 2021, 2020; Surynek 2019; Nguyen et al. 2017; Gebser et al. 2018b; Gómez, Hernández, and Baier 2021).

The optimal MAPF solvers can be in general split into two categories – search-based and reduction-based. The former algorithms search over possible locations or conflicts among the agents, the latter reduce the problem to some other well-defined formalism such as Answer Set Programming (ASP) (Gebser et al. 2018a). While it is not always the case, it is generally established that each of the approaches dominates on different types of instances (Gómez, Hernández, and Baier 2021; Svancara and Barták 2019). The search-based solvers are easily able to find solutions on large sparsely populated maps while having trouble dealing with small densely populated maps. On the other hand, the reduction-based solvers are able to deal with the small densely populated maps but are unable to find a solution for large maps even with a small number of agents.

Copyright © 2023, Association for the Advancement of Artificial Intelligence (www.aaai.org). All rights reserved.

Contributions

Since the reduction-based solvers have trouble with solving instances on large maps, a recent study (Husár et al. 2022) proposed techniques to prune the map of vertices that are most likely not needed to solve the instance. The pruning is done based on a randomly chosen shortest path for each agent. Only the vertices around the selected path are considered and the other vertices are removed from the instance, creating a much simpler problem. In this paper, we extend the original study by examining the behavior of the technique by using more than just one shortest path for each agent. The four strategies of pruning the graph (map) are from the original study, while the four approaches to select the paths for each agent are a novel contribution of this paper.

Structure of the paper

The paper is structured as follows. First, we establish formal definitions used in MAPF, then we introduce the ASP encoding we used as our reduction-based MAPF solver. In section , we describe the sub-graph method from (Husár et al. 2022). In section , we describe our contribution of choosing the shortest paths for each agent. Lastly, we perform experimental evaluation of all of the different approaches.

Definitions

MAPF instance \mathcal{M} is a pair $\mathcal{M}=(G,A)$, where G is a graph G=(V,E) and A is a set of agents. Each agent $a_i\in A$ is defined as a pair $a_i=(s_i,g_i)$, where $s_i\in V$ is a starting location of agent a_i and $g_i\in V$ is a goal location of agent a_i .

Our task is to find a valid plan π_i for each agent $a_i \in A$ such that it is a valid path from s_i to g_i . We use $\pi_i(t) = v$ to denote that agent a_i is located in vertex v at timestep t. Time is discrete and at each timestep t, an agent can either wait in its current location or move to a neighboring location.

Furthermore, we require that each pair of plans π_i and π_j , $i \neq j$ is collision-free. Based on MAPF terminology (Stern et al. 2019), there are five types of collisions (see Figure 1). In this work, we forbid *edge*, *vertex*, and *swapping* conflict while allowing *following* and *cycle* conflicts since during the last two conflicts, the agents are not occupying the same physical location. We call this setting *parallel motion*, as

opposed to *pebble motion* (Kornhauser, Miller, and Spirakis 1984), where all of the conflicts are forbidden.

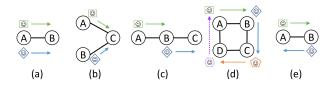


Figure 1: Conflicts between two or more agents. (a) *edge conflict*, (b) *vertex conflict*, (c) *following conflict*, (d) *cycle conflict*, (e) *swapping conflict*. Figure taken from (Stern et al. 2019).

In this paper, we are interested in finding a *makespan* optimal solution to MAPF problems. Makespan (or sometimes horizon) is the first timestep t at which all of the agents are located at their goal vertices. Once an agent arrives at its goal location it does not disappear. It may move out of the goal location again, however, the plan ends once all of the agents are at the goal location at the same time. This means that the length of the plan $|\pi_i|$ is the same for all of the agents. Another cost function often used in literature is $sum\ of\ costs$ (Sharon et al. 2011). Note that finding an optimal solution for either of the cost functions is an NP-Hard problem (Ratner and Warmuth 1990; Yu and LaValle 2013).

ASP Encoding

To describe both movement actions and positional changes of agents, we use the ASP encoding¹ of an action theory for MAPF in Listing 1, introduced by (Gebser et al. 2018a, 2020). The encoding assumes that graph G is a grid and plans agents (here called robots) in parallel within a makespan while avoiding conflicts. Specifically, the plan's timesteps are bound by the horizon (or makespan) in Line 1. Line 3 gives the four cardinal directions, used in Line 4 to represent all transitions on the grid with its x,y-coordinates stated by predicate position/1. Possible movement actions, at most one per agent and timestep, are generated by Line 8. Related preconditions and positional changes are described in Lines 10-12: position (R, C, T) states that agent R is at x,y-coordinates C at time T. For an agent R sitting idle at time T, the frame axiom in Lines 14-15 propagates its unchanged position. Swapping conflicts are prevented by Lines 17-19, and both edge and vertex conflicts by Line 21.

```
1 time(1..horizon).
3 direction((X,Y)) :- X=-1..1, Y=-1..1, |X+Y|=1.
4 nextto((X,Y), (DX,DY), (X',Y')) :-
5 direction((DX,DY)), position((X,Y)), position((X',Y')),
6 (X,Y)=(X'-DX,Y'-DY), (X',Y')=(X+DX,Y+DY).
8 { move(R,D,T) : direction(D) } 1 :- isRobot(R), time(
```

T).

```
position (R,C,T) :-
11
        move (R,D,T), position (R,C',T-1),
                                              nextto(C'
12
     :- move(R,D,T), position(R,C,T-1), not nextto(C
          ,D,_).
14
    position(R,C,T) :=
15
        position(R,C,T-1), not move(R,_,T), isRobot(R),
             time(T).
17
    moveto(C',C,T) :=
18
        nextto(C',D,C), position(R,C',T-1), move(R,D,T).
19
     :- moveto(C',C,T), moveto(C,C',T), C < C'.
21
     :- { position(R,C,T) : isRobot(R) } > 1, position(C
          ), time(T).
```

Listing 1: Action theory for agent movements.

Further, we augment the action theory encoding with the goal condition in Listing 2 to enforce that every agent \mathbb{R} has reached its goal coordinates \mathbb{C} , stated by goal (\mathbb{R} , \mathbb{C}), at the time horizon.

```
1 :- not position(R,C,horizon), goal(R,C).
```

Listing 2: Goal condition for agents and assigned nodes.

Overall, our ASP encoding consists of the action theory (Listing 1) in conjunction with the goal condition (Listing 2) and expects an MAPF instance in form of the aforementioned ASP facts as input.

There are two commonly used techniques to speed up the computation. First, using a lower bound for the makespan instead of starting with H=1. A simple lower bound is to compute for each agent a_i the shortest path from agent's start location s_i to agent's goal location g_i . The lower bound for H is then the longest of these shortest paths.

Another enhancement is to preprocess the variables representing the agent's location. These variables correspond to an agent being present at some location at a time. However, for some locations, we can determine, that the specific agent cannot be present at the specific time, because we know where the agent needs to be present at times 0 and H. Specifically, for agent a_i , if vertex v is distance d away from start location s_i , we know that the agent a_i cannot be present in vertex v at times $\{0, \ldots, (d-1)\}$ because it cannot travel the distance in time. Similarly, if vertex v is distance d away from goal location q_i , agent a_i cannot be present in vertex vat times $\{H-d+1,\ldots,H\}$. We add the integrity constraint in Listing 3 to ensure that agent R occupies an eligible position C at time T, expressed by a fact poss loc(R, C, T). :- not poss_loc(R,C,T), position(R,C,T), isRobot(R), 2 poss_loc(_,_,_).

Listing 3: Eligible agent locations from pre-processing.

The Sub-Graph Method

Motivation

Both of the improvements mentioned in the last section maintain completeness and optimality. However, there are situations, where too many possibilities for the agent's location remain, which may overwhelm the underlying solver.

Ihttps://github.com/potassco/aspriloencodings/blob/master/m/action-M.lp

As a motivation example, see Figure 2a. The agent is placed on a 4-connected grid map going from one corner to the diagonally opposite corner. With just one agent and no obstacles, there are $\binom{2(N-1)}{N-1}$ possible shortest paths if the size of the grid is $N\times N$. As seen in the figure, the preprocessing correctly finds at what timesteps the agent can be located at which vertices, noted by the number in the corner of each vertex. However, the number of choices for the solver is still too large. We propose to pick just one of the shortest paths and treat the other vertices as an impassable obstacle. Hence, for these vertices, there are no variables entering the solver. Such pruning of the graph can be seen in Figure 2b.

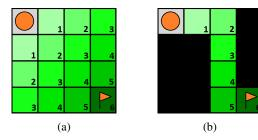


Figure 2: An agent moving on a grid map from a corner to the opposite one. The numbers represent at what timesteps the agent can reach the given vertex.

Another example where this approach is helpful can be seen in Figure 3a. The two agents have different lengths of shortest paths. For the orange agent with the longer path, preprocessing correctly finds the only shortest path. However, the blue agent with a much shorter path may move anywhere in the shaded area since it has enough time. Recall that we are computing makespan optimal solutions, so we are interested in the timestep when all agents are at their goal locations. This time is prolonged by the orange agent, therefore the blue agent has many more choices. If we use our pruning technique the number of choices reduces dramatically. The blue agent can still choose when to move to the goal location, or even move back and forth a few times, however, it may use significantly fewer vertices.

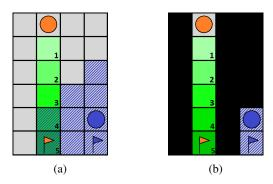


Figure 3: An instance with two agents, one with longer path allowing the other to move more freely.

Of course, this pruning does not maintain completeness in general. A simple counterexample can be seen in Figure 4.

The two agents want to swap their location (ie. their goal location is identical with the starting location of the other agent). To do this, the only solution is for both of them to travel to the right and use the top vertex to switch their position. If we were to use our pruning technique, this would not be possible, making the example unsolvable. To mitigate these instances, we propose several strategies how to change which vertices are pruned.



Figure 4: An instance with two agents that want to swap their positions.

Solving Strategies

We will use the following notations. Let SP_i be the vertices on a chosen shortest path for agent $a_i \in A$ (ie. a single shortest path from s_i to g_i). The length of the path is $|SP_i|$. The union of vertices on the shortest paths of all agents is $SP_A = \bigcup_{a_i \in A} SP_i$. Note that for each agent we consider just one shortest path. If multiple shortest paths exist for an agent, one is chosen at random. Given this notation the lower bound on makespan of an instance $\mathcal{M} = (G,A)$ can be written as $LB_{mks}(G,A) = \max_{a_i \in A} |SP_i|$. For short, we refer to such lower bound just by LB.

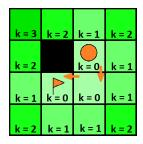


Figure 5: An instance with a single agent. Each vertex is labeled into which k-restricted graph it belongs.

A k-restricted graph $Gres_k^{SP_A}$ is a subgraph of G containing only vertices in SP_A and vertices that are at most distance k away from some vertex in SP_A , ie. $Gres_k^{SP_A} = \{v \in V \mid \exists u \in SP_A, \ dist(u,v) \leq k\}$. Since we always fix SP_A , we write for simplicity only $Gres_k$. Note that $Gres_k \subseteq Gres_{k'}$ for $k \leq k'$. An example of such k-restricted graph can be seen in Figure 5. For a 0-restricted graph, only the shortest path is part of the graph. A 3-restricted graph is the whole initial graph in case of the example in Figure 5.

Since finding the makespan optimal solution is done by iteratively increasing the makespan, we define a *makespan-restricted* MAPF instance $\mathcal{M}=(G,A,H)$. This is the same problem as finding the solution for $\mathcal{M}=(G,A)$ in makespan H.

The (k,m)-relaxation of \mathcal{M} is the makespan-restricted MAPF instance

$$\mathcal{M}_{k,m} = (Gres_k, A, LB + m)$$

This relaxation means that instead of the whole graph G we consider only $Gres_k$ and we are finding a solution with extra makespan m – extra over the lower bound on makespan. Also note that $Gres_k$ is constructed such that $LB_{mks}(G,A) = LB_{mks}(Gres_k,A)$ for any k, therefore, we do not need to change the notation of LB.

We can build a partial order \prec_{relax} over the (k,m)-relaxations $\mathcal{M}_{k,m}$ such that

$$\mathcal{M}_{k,m} \prec_{relax} \mathcal{M}_{k',m'}$$

if $k \le k'$, $m \le m'$ and k + m < k' + m'

There is an upper bound on k such that for some k_{max} we have $Gres_{k_{max}} = G$. There is also a theoretical upper bound on makespan for a given MAPF instance of $\mathcal{O}(V^3)$ (Kornhauser, Miller, and Spirakis 1984), however, in this paper we work only with solvable instances (this can be checked by polynomial-time algorithm) and we do not need to know the exact upper bound on makespan. Just for the next example assume that $k_{max} = 3$ and $m_{max} = 2$. Then, Figure 6 depicts the space of possible relaxations induced by \prec_{relax} . Note that the partial ordering forms a lattice.

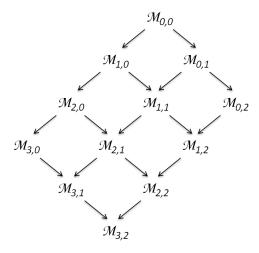


Figure 6: MAPF instance relaxations for $k_{max} = 3, m_{max} = 2.$

The generic algorithm to solve MAPF using the relaxed instances can be seen in Algorithm 1. First, we build an initial (k,m)-relaxation and we iteratively change k and m until the instance is solvable. This corresponds to a traversal of the lattice formed by the partial ordering \prec_{relax} . Note that the shortest path for each agent is fixed for all of the iterations. Next we identify four reasonable traversals.

Baseline Strategy The classical approach to solving MAPF makespan optimally can be expressed in the relaxed instances as follows. We start with an initial candidate of k_{max} (ie. the whole graph G) and m=0. If the relaxed instance is unsolvable, only the additional makespan is increased as m=m+1. In terms of the Figure 6, the first

Algorithm 1: Generic algorithm solving MAPF using relaxation.

```
\begin{aligned} & \textbf{function GENERIC MAPF RELAXATION}(\mathcal{M} = (G, A)) \\ & LB = \max_{a_i \in A} |SP_i| \\ & (k, m) \leftarrow Initial\_Candidate() \\ & \textbf{while not solve\_MAPF}(\mathcal{M}_{k,m}) \textbf{ do} \\ & (k, m) \leftarrow Relax() \\ & \textbf{end while} \\ & \textbf{return } LB + m \\ & \textbf{end function} \end{aligned}
```

solved relaxation is $\mathcal{M}_{3,0}$ and then we are moving only to the right-hand side. We shall refer to this strategy as *baseline* or **B** for short.

Proposition 1. If a MAPF instance \mathcal{M} has a solution, baseline strategy finds an optimal solution.

Proof. Since \mathcal{M} has a solution, there needs to be an optimal solution with some makespan H such that $LB \leq H$. The *baseline* strategy will try all of the possible makespans LB, \ldots, H , with H being the first solvable.

Makespan-add Strategy The first smarter solution is to keep only the vertices on the shortest paths and the immediately adjacent ones. The initial candidate is k=1 and m=0. Otherwise, the strategy is the same as the baseline strategy – if the relaxed instance is unsolvable, we increase m=m+1 while the k is never changed. We refer to this strategy as makespan-add or M for short.

Proposition 2. Makespan-add *strategy is both suboptimal and incomplete.*

Proof. For a simple example where *makespan-add* cannot find a solution recall Figure 4. No matter how the initial constant of k is set, we can create a graph where the extra vertex needed for the two agents to swap is not part of $Gres_k$.

For an example where makespan-add finds a suboptimal solution see figure 8 with blue agent choosing the blue path. In this case makespan-add needs to increase m two times to find a solution, while it would be possible to find a solution in LB steps if the vertices of the black path were included.

On the other hand, in most cases, this simple strategy can find a solution, and due to the great reduction of vertices of the graph, the solution may be found quickly. We choose to start with k=1 rather than k=0 to increase the probability for a solution to exist while keeping the number of vertices to a minimum.

In terms of Figure 6, the strategy first moves to the left once and then only to the right.

Prune-and-cut Strategy The previous strategies either use unnecessary large restricted graph or do not guarantee to find a solution. Strategy *prune-and-cut* (**P** for short) guarantees both completeness and optimality. We start with initial candidate k=0 and m=0. In case the relaxed instance is unsolvable, we cannot be sure if the reason is the restriction on k or on m. However, since we do not want to overestimate

m, we first need to increase k potentially up to k_{max} . Once a restricted instance $\mathcal{M}_{k_{max},m}$ is unsolvable, we are sure that m needs to be increased. Since we proved that we require at least m+1 extra makespan, we can optimistically assume that the whole $Gres_{k_{max}}$ is not needed and we restrict the graph back to k=0 producing $\mathcal{M}_{0,m+1}$.

Proposition 3. If a MAPF instance \mathcal{M} has a solution, prune-and-cut strategy finds an optimal solution.

Proof. Before m is increased, we always check if there is a solution using the original G. The rest of the proof is the same as for Proposition 1.

During our initial experiments, it turned out that the whole $Gres_{k_{max}}$ is usually not necessary. Therefore, increasing k by 1 each time may prove inefficient, since most of the calls are unsolvable and we just need to prove that we can increase m. For this reason we increase k by powers of 2 (ie. $k=k+1, k=k+2, k=k+4, \ldots$).

Another implementation improvement is to not increase up to k_{max} but rather to some $k \leq k_{max}$ that produces $Gres_k$ that includes all of the vertices reachable in given LB+m by some agent. This information can be obtained by the preprocessing.

The visualization of solver calls of the *prune-and-cut* strategy over the lattice can be seen in Figure 7.

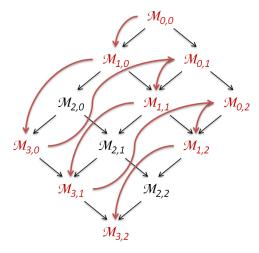


Figure 7: The traversal of the lattice by strategy *prune-and-cut*. The highlighted relaxed instances are being solved.

Combined Strategy The drawback of the *prune-and-cut* strategy is that in the case the makespan needs to be increased, we first increase k up to k_{max} before increasing m. To mitigate this problem, we present the *combined* strategy (C for short). The initial candidate is again k=0 and m=0. If the relaxed instance is unsolvable, we increase both k=k+1 and m=m+1 at the same time. This way, we save the number of calls to the solver because we do not need to explore all of the possible reductions in the k direction. On the other hand, this strategy is no longer optimal.

Proposition 4. If a MAPF instance \mathcal{M} has a solution, combined strategy is guaranteed to find a solution (completeness) but not necessarily an optimal one.

Proof. If it is necessary to use all of the vertices in the graph G to find a solution, **combined** strategy will eventually increase k up to k_{max} since k_{max} is a finite number. However, in doing so, it may overestimate the m needed. Figure 8 with blue agent choosing the blue path is again such an example

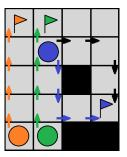


Figure 8: An example instance where the blue agent has two choices of the shortest path. If the blue path is chosen, the proposed strategies perform worse.

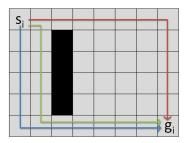
Choosing the Shortest Paths

The described strategies (except for *baseline*) may suffer from a poor choice of the initial shortest path for each agent. See the example in Figure 8. The blue agent has two possible shortest paths. If the algorithm by random chooses the blue path, none of the sophisticated strategies can solve the relaxed instance in the first solver call. *Makespan-add* would find a suboptimal solution with makespan LB+2, *prune-and-cut* would require to increase k two times to be able to use the black path, and *combined* strategy would also find a suboptimal solution with makespan LB+2.

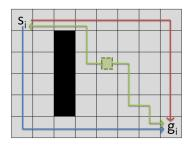
This issue can be mitigated by including all of the vertices on all of the possible shortest paths into the $Gres_k$, however, this goes against the logic of the motivational example in Figure 2, therefore we will try to identify approaches to choose more than just one of the shortest paths to help the strategies.

Since the choice of the shortest paths acts as a preprocessing stage, we aim for fast heuristic techniques. For this reason, each agent is treated individually, without considering the interference with shortest paths of the other agents. We propose the following four sensible approaches to pick which vertices should be included in the initial restricted graph $Gres_0$. All of the described strategies, then, work the same as was described in the previous section.

Single Path First, we use the same approach as in the original study (Husár et al. 2022). For each agent we choose a single random shortest path. The restricted graph $Gres_0$ is induced by $SP_A = \bigcup_{a_i \in A} SP_i$. Recall that SP_i are the vertices on the shortest path for agent i. We will refer to this approach as single-path or SP for short.



(a) The greedy approach starting at s_i chooses an undesirable green path due to the fact that it tries to make the path most divers (to the previously planned blue and red paths) from the start without the knowledge of the rest of the map. After passing the obstacle, the approach is forced to choose the same vertices as are on the blue path.



(b) By choosing a different starting location, the greedy algorithm finds a better green path than in Figure 9a. In this example there are multiple possible starting locations, each equally good. If this happens, one is chosen at random.

Figure 9: An example that shows the drawback of finding the shortest path greedily from the starting location s_i . This issue can be fixed by choosing different starting vertex. The green path is chosen after red and blue paths.

All Paths The second approach is on the other end of the spectrum. Instead of just one shortest path, we will consider all vertices on all of the possible shortest paths of a given agent. Formally, we write $SP_i^{All} = \{v \in V \mid dist(s_i, v) + dist(v, g_i) = |SP_i|\}$ meaning all vertices whose distance from start location plus the distance to goal location equals the distance of a shortest path. The restricted graph $Gres_0$ is induced by $SP_A^{All} = \bigcup_{a_i \in A} SP_i^{All}$.

Note that while there may be many different shortest paths as discussed in Figure 2, the number of vertices on those paths is much smaller. For the creation of the restricted graph, we are interested only in the vertices, the specific path will be decided by the underlying solver. Finding all of the vertices on all of the shortest paths can be done by performing a breath-first search from the start and goal of the agent and checking for the condition in our definition of SP_i^{All} . We will refer to this approach as all-paths or AP for short.

Random Paths Instead of considering one or all possible paths, we aim to pick vertices that are part of just some subset of all paths. First, we need to set a number of paths to consider. Note that based on the given map and the start and goal locations of each agent, there is a wide variety of the number of shortest paths. Instead of selecting a magic constant, we propose to find $\frac{|SP_i^{All}|}{|SP_i|}$ shortest paths for agent a_i and consider the union of vertices on those. If there is a unique shortest path, by using the formula we correctly consider just the one shortest path, while on an empty $N \times N$ grid (such as in Figure 2), we are considering $\frac{N}{2}$ paths.

The next proposed approach picks the specified number of shortest paths randomly. We do this by a random walk starting at s_i moving only over vertices from SP_i^{All} in the correct direction. We know the correct direction based on the distance from s_i and g_i computed by BFS (we need to perform the two BFS in order to determine SP_i^{All}). The random walk is biased to prefer vertices that are not yet used for a given agent. By doing this for all agents we get $SP_A^{Rand} = \bigcup_{a_i \in A} SP_i^{Rand}$. We will refer to this approach as random-paths or \mathbf{RP} for short.

Distant Paths The drawback of *random-paths* it that there is no guarantee on the properties of the chosen shortest paths. The idea of using more than one shortest path is to allow the underlying solver to navigate the agent through a different region of the map to avoid possible conflicts. However, by choosing random paths, we may produce paths that share many vertices or are in close proximity to each other, both of which are undesirable.

We want to find *diverse* and *distant* paths. There is a polynomial-time algorithm to find diverse shortest paths (Hanaka et al. 2021). In this case, diverse means paths that share the least amount of edges (or vertices). By using this algorithm, it may be the case that we find paths as shown in Figure 10. On the other hand, there is also a research dealing with finding the most diverse near-shortest paths (Häcker et al. 2021), in which case the paths are supposed to be the greatest distance from each other. Note that both studies use the term distant with different meaning. In our paper we will be using *diverse* for different paths and *distant* for path with distance between them. The downside of the the second referred study is that the paths found are not optimal and also the problem itself is NP-Hard, which is not a desirable trait for a preprocessing function.

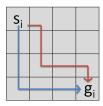


Figure 10: Possible shortest paths from s_i to g_i found by using the diverse shortest paths algorithm (Hanaka et al. 2021).

Our proposed approach will be heuristic. Again, we build the paths over the vertices from SP_i^{All} , gradually creating SP_i^{Dist} . At each step, we try to add a new vertex to the currently build path and if there are multiple choices, we pick one that maximizes the minimal distance to all of the

vertices currently in SP_i^{Dist} (see Figure 11 for an example).

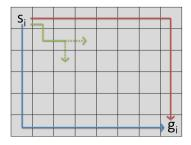


Figure 11: The gradual building of SP_i^{Dist} from s_i to g_i by a greedy approach. The currently build green path has a choice. Moving downward will be chosen since it maximizes the distance to the already chosen paths.

Since this is just a heuristic, there are examples that make us choose an undesirable path because the approach greedily chose the next vertex on the path without knowledge of the rest of the map. Such example can be seen in Figure 9a. To mitigate this, we start to build the path from a different vertex from the set SP_i^{All} rather than from s_i . The first path is build the same as SP_i , for the latter paths, we choose a vertex v such that it maximizes the minimal distance to all of the vertices currently in SP_i^{Dist} . This way we need to build the path both from v to s_i and from v to s_i . Using this approach we find a much more desirable path for the example in Figure 9a with the result shown in Figure 9b. We will refer to this approach as distant-paths or \mathbf{DP} for short.

Experimental Evaluation

To test and compare the proposed strategies in combination with approaches to creating the restricted graph, we set up empirical experiments. The full implementation and results are available at https://github.com/potassco/mapf-subgraph-system.

For the ASP-based solver, we used the grounding-and-solving system *clingo* (Gebser et al. 2019; Kaminski et al. 2020) version 5.5.2.

We ran the experiments on an Intel Xeon E5-2650v4 under Debian GNU/Linux 9, with each instance limited to 300s processing time and 28 GB of memory.

Instances

The instances used in our experiments are based on commonly used benchmark instances available online (Stern et al. 2019). We chose different sizes of maps – *small* (32 by 32), *medium* (64 by 64), and *large* (128 by 128) and different structures of the impassable obstacles in the map with the following types – *empty*, *maze*, *random*, and *room* (see Figure 12 for reference). Unfortunately, some of the combinations of size and type were not available in the benchmark set, therefore, we had to create our own following the structure of the existing maps.

For the placement of the agents (called *scenarios*), we used the available scenarios from the benchmark sets or, if not present, created our own. For each map, we used 5 different scenarios. Furthermore, we created new scenarios for



Figure 12: Types of maps used in the experimental evaluation. From left to right: *maze*, *random*, and *room*.

each map such that the distance from start to goal of each agent is similar and the paths of the agents need to cross more often. We did this because the makespan optimal solution for the random scenarios rarely differs from the lower bound. This is caused by one of the agents having a much longer path than the others leaving them with enough time to solve any conflicts. The behavior of our strategies may be gravely affected by many conflicts and the need to increase the makespan. We are also using 5 different scenarios with this setting.

The intended way to use the benchmark set is to create an instance of MAPF from a map and a number of agents from a scenario. If the instance is solved in the given time limit, an additional agent from the same scenario is added and thus a new MAPF instance is produced. Once the instance cannot be solved in the time limit, it is reasoned that increasing further the number of agents cannot make the instance solvable. We are aware that using a reduction-based solver, this may not always hold. Also, some of the strategies may benefit from additional agents which change the restricted graph. However, these cases are extremely rare and therefore, we decided to use the benchmark as intended.

Results

Table 1 shows the results for all of the strategies and approaches to creating the restricted graph. Note that the *baseline* strategy **B** considers the whole map, therefore we do not use any of the four approaches. The strategies **B** and **P** are optimal, therefore, we will consider them separately opposed to the suboptimal strategies **C** and **M**. The best result for both optimal and suboptimal strategies on each line is highlighted. We present the results divided by the type of the map regardless of the size. This representation shows nicely the difference between the approaches to creating the restricted graph. For more detailed results, we include much more detailed tables in the supplementary materials.

First, we examine the average number of vertices used by each approach. In the table, the number indicates the ratio of used vertices to the total number of vertices in the map. Since **B** always uses the whole map, the ratio is always 1. We can see that **SP** uses the least number of vertices in all cases, on the other hand, **AP** uses the most and **DP** and **RP** use about the same. This result is not surprising since it is based on the number of paths used by each approach. However, we can also see that the difference is much bigger on opened maps (such as *empty*) and much smaller on very restrictive maps (such as *maze*), meaning that in the latter case there are not many different shortest paths for the agents to choose from. There is also a clear order in terms of the

		В	P				\mathbf{C}				M			
	type	ь	\mathbf{SP}	\mathbf{AP}	\mathbf{RP}	DP	SP	\mathbf{AP}	\mathbf{RP}	DP	SP	\mathbf{AP}	\mathbf{RP}	DP
Used vertices	empty	1	0.14	0.23	0.21	0.23	0.15	0.24	0.22	0.23	0.19	0.24	0.23	0.24
	maze	1	0.18	0.2	0.18	0.19	0.20	0.22	0.21	0.21	0.22	0.22	0.22	0.22
	random	1	0.19	0.27	0.24	0.25	0.22	0.3	0.28	0.29	0.25	0.31	0.3	0.31
	room	1	0.21	0.24	0.22	0.22	0.23	0.27	0.25	0.25	0.24	0.29	0.27	0.28
Solved instances	empty	0.78	0.99	0.81	0.84	0.82	1.00	0.81	0.84	0.82	0.87	0.81	0.82	0.8
	maze	0.85	0.87	0.88	0.87	0.87	0.98	0.97	0.97	0.98	0.94	0.94	0.94	0.94
	random	0.79	0.91	0.82	0.84	0.84	1.00	0.89	0.92	0.91	0.93	0.87	0.89	0.88
	room	0.8	0.83	0.81	0.82	0.82	0.97	0.92	0.95	0.94	0.89	0.89	0.89	0.89
∑ IPC	empty	874.6	1930.5	1312.8	1081.7	1086.3	2395.2	1276.5	1406.7	1324.4	1517.9	1275.8	1312.5	1279.2
	maze	890.1	1153.2	1123.6	1128.3	1143.3	1775.5	1633.8	1752.8	1754	1475.7	1452.6	1470.5	1466.1
	random	886	1668.0	1110.2	1049.9	1102.3	2275.5	1422.4	1594.6	1551.5	1560.7	1300.3	1374.2	1324.4
	room	877.3	1386.4	1007.5	1191.6	1179.5	2078.3	1594.5	1850.6	1828.7	1474	1382.6	1461.9	1442
	total	3527.9	6138.1	4554.1	4451.6	4511.4	8524.5	5927.2	6604.6	6458.6	6028.4	5411.3	5619.2	5511.6
Solved optimally	empty	-	-	-	-	-	0.93	1.00	1.00	1.00	1.00	1.00	1.00	1.00
	maze	-	-	-	-	-	0.91	0.94	0.92	0.92	0.92	0.93	0.93	0.93
	random	-	-	-	-	-	0.89	0.97	0.95	0.96	0.86	0.91	0.91	0.91
	room	-	-	-	-	-	0.86	0.93	0.91	0.92	0.76	0.86	0.85	0.85
Conflicts	empty	133	97	148	131	136	111	147	141	142	139	148	146	148
	maze	2457	1239	1804	1274	1265	3101	2969	3120	3143	3361	3482	3443	3354
	random	206	193	195	174	173	218	235	234	227	448	458	460	459
	room	1007	402	313	270	289	1642	1414	1513	1423	1525	1400	1527	1545
Constraints [millions]	empty	4.7	7.3	5.1	5.9	5.2	7.4	5.1	6	5.2	6	5.0	5.2	5.0
	maze	6.0	6.1	6.4	6	6.2	6.4	6.8	6.5	6.6	6.8	6.8	6.8	6.8
	random	5.4	5.9	6	6	6	6	6.1	6.1	6.1	6.1	5.8	6	5.8
	room	4.8	5.4	5.6	5.4	5.4	5.7	5.9	5.8	5.7	5.7	5.9	5.9	5.9

Table 1: Ratio of used vertices, ratio of solved instances, sum of IPC score, ratio of instances solved optimally, average number of conflicts, and average number of constraints. The results are split by the map type. Strategies are *baseline* (B), *prune-and-cut* (P), *makespan-add* (M), and *combined* (C). Approaches to choosing shortest paths are *single-path* (SP), *all-paths* (AP), *random-paths* (RP), and *distant-paths* (DP).

strategies with ${\bf P}$ using the least, ${\bf C}$ using more, and ${\bf M}$ using even more vertices on average.

Examining the number of solved instances (ratio of solved to all instances - 2544 for empty, 1956 for maze, 2418 for random, 2357 for room), we see that the most successful combination is P + SP for the optimal setting and C + SP for the suboptimal. Again the difference across the approaches to choosing the shortest paths is least prominent on maze maps, however, on the other types, the order is clear. The SP is the most successful, DP and RP performing about the same, while AP performs the worst. The baseline B performs worse than any other used combination. Similar results can be seen when exploring the IPC score ² (Computed as 0 if the solver did not finish in time, otherwise as min. time solver time, where min. time is the time it took the fastest solver and *solver time* is the time it took the solver in question. The score ranges from 0 to 1, where the bigger the number the better. The scores of all instances are summed) For the P strategy the AP approach performs better than DP and RP, meaning that while it did not solve more instances, the instances it managed to solve were solved faster. For the other strategies, the order remains the same as with the number of solved instances. It is unsurprising that the suboptimal strategies achieved a better score that the optimal P.

We argue that these results stem from the number of used vertices. By exploring the ASP solver, we see that for all strategies and all additional shortest path approaches, the number of conflicts stays mostly within the same order of magnitude as for SP. Hence, ASP search difficulty remains unchanged. However, compared to SP, the other approaches add more vertices to the restricted graph to consider and, in consequence, this increases the grounding time of *clingo* which, in turn, leads to more timeouts.

The new shortest path approaches reduce the size of the internal problem specification in terms of the number of constraints. We conjecture that since the new approaches generally select multiple (and more likely exclusively usable by one agent) vertices for the restricted graph, the amount of constraints encoding possible agent collisions is reduced. However, as mentioned above, this has no significant impact on the search complexity.

We also explore the quality of the solutions produced by the suboptimal strategies. The ratio of instances solved optimally is again shown in Table 1. Strategy C is more often optimal compared to M. This time, we can see the benefit of adding extra vertices to the restricted graph. The most often optimal approach is AP closely followed by RP and DP, while SP achieved the worst results. The difference is again less prominent on *maze* maps.

²introduced at International Planning Competition, hence the name.

Conclusion

We extended the study on pruning maps to increase the efficiency of reduction-based MAPF solvers. In the original paper, only one random path was chosen for each agent to build a restricted graph. Conversely, in this paper, we proposed several approaches to choosing multiple different paths for each agent, providing the underlying solver with more choices. In theory, this should make it possible for the agents to avoid collisions more easily. In our experiments, we found that this rarely happens and that it is more beneficial to provide the solver with just one random path making the relaxed instances simpler for the cost of possibly having to solve more relaxations. Thus, we showed that the original approach is justified, a result that is lacking in the original study.

On the other hand, we also showed, that providing the agents with more possible paths leads more often to an optimal solution when using one of the suboptimal strategies.

Acknowledgments

Research is supported by project P103-19-02183S of the Czech Science Foundation, the Czech-USA Cooperative Scientific Research Project LTAUSA19072, and DFG grant SCHA 550/15, Germany.

References

- Gebser, M.; Kaminski, R.; Kaufmann, B.; Lindauer, M.; Ostrowski, M.; Romero, J.; Schaub, T.; and Thiele, S. 2019. *Potassco User Guide*, version 2.2.0 edition.
- Gebser, M.; Obermeier, P.; Otto, T.; Schaub, T.; Sabuncu, O.; Nguyen, V.; and Son, T. 2018a. Experimenting with robotic intra-logistics domains. *Theory and Practice of Logic Programming*, 18(3-4): 502–519.
- Gebser, M.; Obermeier, P.; Schaub, T.; Ratsch-Heitmann, M.; and Runge, M. 2018b. Routing Driverless Transport Vehicles in Car Assembly with Answer Set Programming. *Theory and Practice of Logic Programming*, 18(3-4): 520–534.
- Gebser, M.; P.Obermeier; Schaub, T.; and Wanko, P. 2020. Collection of ASP encodings for asprilo.
- Gómez, R. N.; Hernández, C.; and Baier, J. A. 2021. A Compact Answer Set Programming Encoding of Multi-Agent Pathfinding. *IEEE Access*, 9: 26886–26901.
- Häcker, C.; Bouros, P.; Chondrogiannis, T.; and Althaus, E. 2021. Most Diverse Near-Shortest Paths. In Meng, X.; Wang, F.; Lu, C.; Huang, Y.; Shekhar, S.; and Xie, X., eds., SIGSPATIAL '21: 29th International Conference on Advances in Geographic Information Systems, Virtual Event / Beijing, China, November 2-5, 2021, 229–239. ACM.
- Hanaka, T.; Kobayashi, Y.; Kurita, K.; Lee, S. W.; and Otachi, Y. 2021. Computing Diverse Shortest Paths Efficiently: A Theoretical and Experimental Study. *CoRR*, abs/2112.05403.
- Husár, M.; Svancara, J.; Obermeier, P.; Barták, R.; and Schaub, T. 2022. Reduction-based Solving of Multi-agent Pathfinding on Large Maps Using Graph Pruning. In Faliszewski, P.; Mascardi, V.; Pelachaud, C.; and Taylor, M. E.,

- eds., 21st International Conference on Autonomous Agents and Multiagent Systems, AAMAS 2022, Auckland, New Zealand, May 9-13, 2022, 624–632. International Foundation for Autonomous Agents and Multiagent Systems (IFAAMAS).
- Kaminski, R.; Romero, J.; Schaub, T.; and Wanko, P. 2020. How to build your own ASP-based system?! *CoRR*, abs/2008.06692.
- Kornhauser, D.; Miller, G. L.; and Spirakis, P. G. 1984. Coordinating Pebble Motion on Graphs, the Diameter of Permutation Groups, and Applications. In 25th Annual Symposium on Foundations of Computer Science, West Palm Beach, Florida, USA, 24-26 October 1984, 241–250.
- Li, J.; Chen, Z.; Zheng, Y.; Chan, S.; Harabor, D.; Stuckey, P. J.; Ma, H.; and Koenig, S. 2021. Scalable Rail Planning and Replanning: Winning the 2020 Flatland Challenge. In Biundo, S.; Do, M.; Goldman, R.; Katz, M.; Yang, Q.; and Zhuo, H. H., eds., *Proceedings of the Thirty-First International Conference on Automated Planning and Scheduling, ICAPS 2021, Guangzhou, China (virtual), August 2-13, 2021*, 477–485. AAAI Press.
- Li, J.; Tinka, A.; Kiesel, S.; Durham, J. W.; Kumar, T. K. S.; and Koenig, S. 2020. Lifelong Multi-Agent Path Finding in Large-Scale Warehouses. In Seghrouchni, A. E. F.; Sukthankar, G.; An, B.; and Yorke-Smith, N., eds., *Proceedings of the 19th International Conference on Autonomous Agents and Multiagent Systems, AAMAS '20, Auckland, New Zealand, May 9-13, 2020*, 1898–1900. International Foundation for Autonomous Agents and Multiagent Systems.
- Nguyen, V.; Obermeier, P.; Son, T. C.; Schaub, T.; and Yeoh, W. 2017. Generalized Target Assignment and Path Finding Using Answer Set Programming. In Sierra, C., ed., *Proceedings of the Twenty-Sixth International Joint Conference on Artificial Intelligence, IJCAI 2017, Melbourne, Australia, August 19-25, 2017*, 1216–1223. ijcai.org.
- Ratner, D.; and Warmuth, M. K. 1990. NxN Puzzle and Related Relocation Problem. *J. Symb. Comput.*, 10(2): 111–138.
- Sharon, G.; Stern, R.; Goldenberg, M.; and Felner, A. 2011. The Increasing Cost Tree Search for Optimal Multi-Agent Pathfinding. In *IJCAI 2011, Proceedings of the 22nd International Joint Conference on Artificial Intelligence, Barcelona, Catalonia, Spain, July 16-22, 2011*, 662–667.
- Silver, D. 2005. Cooperative Pathfinding. In *Artificial Intelligence and Interactive Digital Entertainment (AIIDE)*, 117–122.
- Stern, R.; Sturtevant, N. R.; Felner, A.; Koenig, S.; Ma, H.; Walker, T. T.; Li, J.; Atzmon, D.; Cohen, L.; Kumar, T. K. S.; Barták, R.; and Boyarski, E. 2019. Multi-Agent Pathfinding: Definitions, Variants, and Benchmarks. In Surynek, P.; and Yeoh, W., eds., *Proceedings of the Twelfth International Symposium on Combinatorial Search, SOCS 2019, Napa, California, 16-17 July 2019*, 151–159. AAAI Press.
- Surynek, P. 2019. Unifying Search-based and Compilation-based Approaches to Multi-agent Path Finding through Satisfiability Modulo Theories. In Kraus, S., ed., *Proceedings*

of the Twenty-Eighth International Joint Conference on Artificial Intelligence, IJCAI 2019, Macao, China, August 10-16, 2019, 1177–1183. ijcai.org.

Svancara, J.; and Barták, R. 2019. Combining Strengths of Optimal Multi-Agent Path Finding Algorithms. In Rocha, A. P.; Steels, L.; and van den Herik, H. J., eds., *Proceedings of the 11th International Conference on Agents and Artificial Intelligence, ICAART 2019, Volume 1, Prague, Czech Republic, February 19-21, 2019*, 226–231. SciTePress.

Yu, J.; and LaValle, S. M. 2013. Structure and Intractability of Optimal Multi-Robot Path Planning on Graphs. In *Proceedings of the Twenty-Seventh AAAI Conference on Artificial Intelligence, July 14-18, 2013, Bellevue, Washington, USA.*